COLT CZ GROUP SE FINANCIAL RESULTS 6M 2022

INVESTOR PRESENTATION



LEGAL DISCLAMER

IMPORTANT - YOU MUST READ THE FOLLOWING BEFORE CONTINUING

- This presentation (the "**Presentation**") has been prepared by **Colt CZ Group SE**, with its registered office at Opletalova 1284/37, Nové Město, 110 00 Praha 1, Identification Number 291 51 961, registered in the Commercial Register maintained by the Municipal Court in Prague, Section H, Insert 962 (the "**Colt CZ**"). By attending the meeting where this Presentation is made or by reading the Presentation document, you agree to be bound by the following terms and conditions.
- The Presentation has been prepared with due care, however certain inconsistencies or omissions might have appeared in it. Therefore, it is recommended that any person who intends to undertake any investment decision regarding any security issued by Colt CZ or any member of its group (the "**Group**") shall only rely on information released as an official communication by Colt CZ in accordance with the legal and regulatory provisions that are binding for Colt CZ.
- Past performance should not be taken as an indication or guarantee of future results, and no representation or warranty, express or implied, is made regarding future performance. Colt CZ does not guarantee that the assumptions underlying the forward-looking statements in this Presentation are free from errors, accept any responsibility for the future accuracy of the opinions expressed in this Presentation or undertake any obligation to update the statements in this Presentation to reflect subsequent events. The forward-looking statements in this Presentation are made only as of the date hereof. Neither the delivery of this Presentation nor any further discussions of Colt CZ with you shall, under any circumstances, create any implication that there has been no change in the affairs of Colt CZ since such date.
- Forward looking statements, including statements relating to expectations regarding the future financial results give no guarantee or assurance that such results will be achieved. Expectations of the management of Colt CZ are based on present knowledge, awareness and/or views of the members of management and are dependent on a number of factors, which may cause that the actual results that will be achieved by the Colt CZ may differ materially from those discussed in this Presentation. Many such factors are beyond the present knowledge, awareness and/or control of the Colt CZ, or cannot be predicted by it. None of the Group, Colt CZ or its directors, managers, advisers or representatives of such persons makes any representation or warranty, expressed or implied, as to the fairness, accuracy, completeness or correctness of this Presentation, the sufficiency of this Presentation for your purposes or the appropriateness of this Presentation for any purpose other than that for which it was intended and nothing contained herein is, or shall be relied upon as, a promise or representation, whether as to the past or the future.
- This Presentation should not be construed as legal, regulatory, tax, accounting, investment or other advice. Nothing contained herein shall constitute any representation or warranty as to future performance of any security, credit, currency, rate or other market or economic measure. No reliance may be placed for any purpose whatsoever on this Presentation.
- This Presentation was prepared for information purposes only and is neither a purchase or sale offer, nor a solicitation of an offer to purchase or sell any securities or financial instruments or an invitation to participate in any commercial venture. This Presentation is neither an offer nor an invitation to purchase or subscribe for any securities in any jurisdiction and no statements contained herein may serve as a basis for any agreement, commitment or investment decision, or may be relied upon in connection with any agreement, commitment or investment decision.



AGENDA AND TODAY'S PRESENTERS

AGENDA

- 1 6M 2022 AT A GLANCE
- 2 FINANCIAL HIGHLIGHTS
- 3 M&A UPDATE
- 4 OTHER EVENTS
- 5 APPENDIX

PRESENTERS



JAN DRAHOTA

Chairman of the Board of Directors CEO of Colt CZ Group SE

JAN ZAJÍC

Member of the Board of Directors CEO of Česká zbrojovka a.s.



6M 2022 AT A GLANCE

REVENUES CZK 7,049M ↑ 49% vs 6M 2021

ADJUSTED EBITDA CZK 1,795M ↑49% vs 6M 2021

ADJUSTED NET PROFIT CZK 1,183M ↑ 44% vs 6M 2021

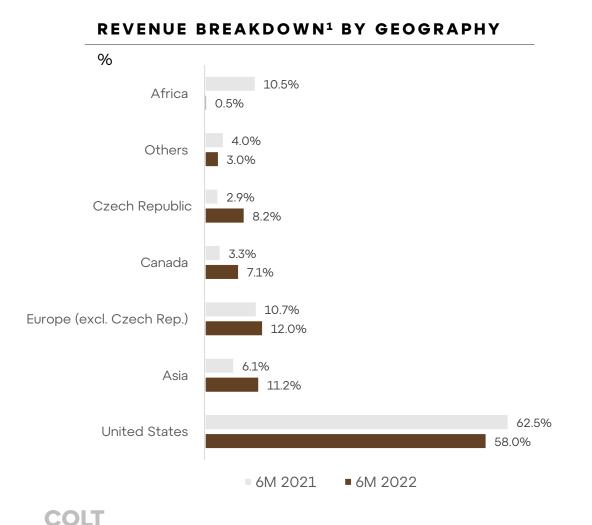
ADJUSTED EPS CZK 34.9 ↑ 44% vs 6M 2021



Notes: Adjusted financials to be explained further in the presentation



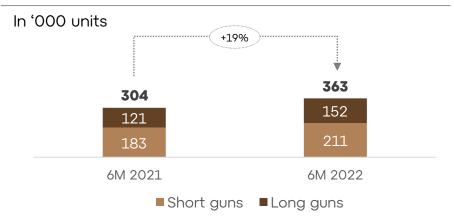
6M 2022 COMMERCIAL PERFORMANCE – DETAILED VIEW



COMMENTS

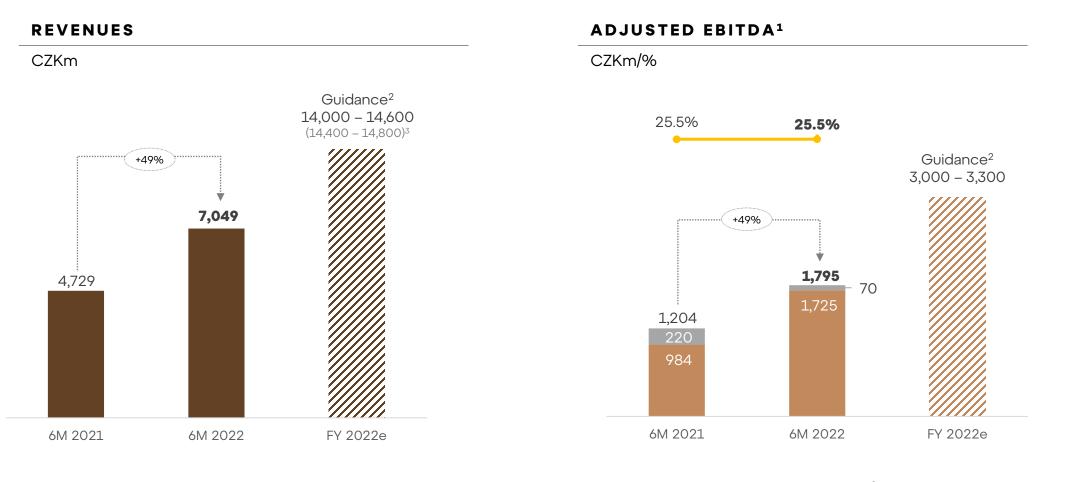
As a result of improved product mix, revenues have outpaced the number of pieces sold

BREAKDOWN BY UNITS SOLD



CZGROUP

EBITDA GUIDANCE CONFIRMED DESPITE CHALLENGING ENVIRONMENT



EBITDA

Adjustments¹

----EBITDA margin

Notes: 1 – Breakdown of adjustments available on page 15

COLT

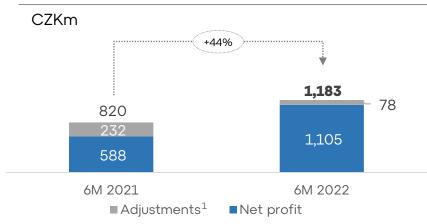
CZGROUP

2 - Guidance is based on the management expectations as of the date of presentation

3 - Outdated guidance related to the period of 3M 2022

ROBUST EPS GROWTH

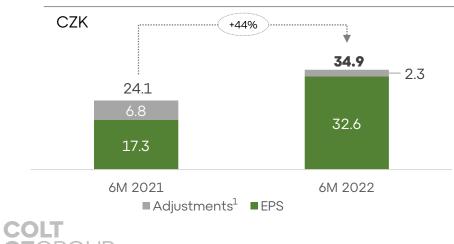
ADJUSTED NET PROFIT²



COMMENTS

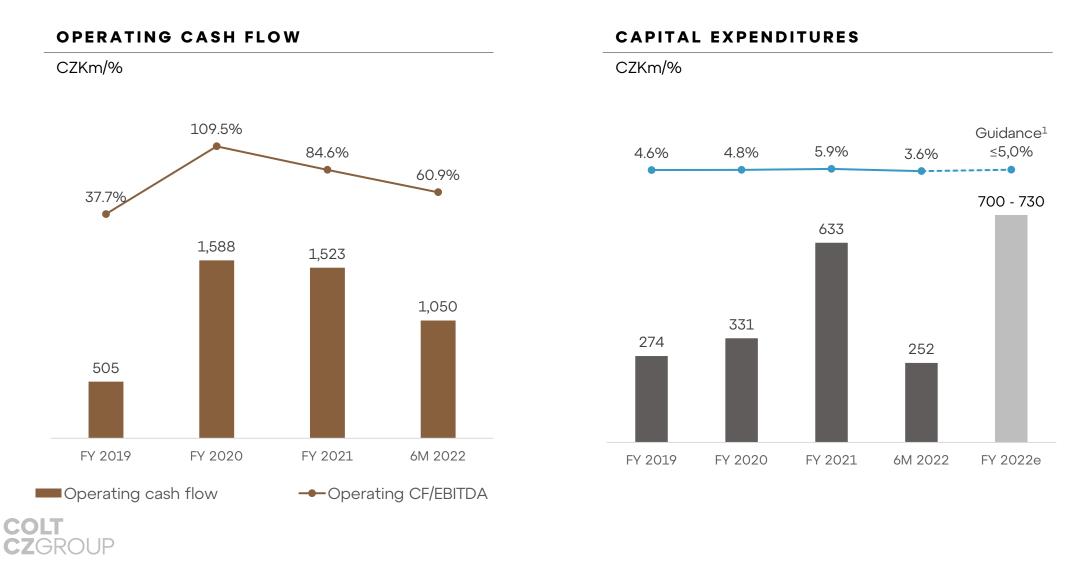
 Adjustments¹ in 6M 2022 result are related to the revaluation of earnout (including tax consideration),
 ESOP implementation costs and advisory costs related to the unrealised M&A project

ADJUSTED EARNINGS PER SHARE²



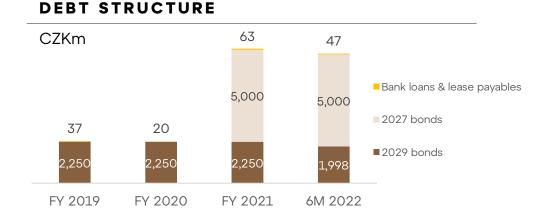
2 - Calculation based on the concept of Basic EPS

CAPEX TO FURTHER ROLL OUT & IN LINE WITH THE FULL YEAR GUIDANCE

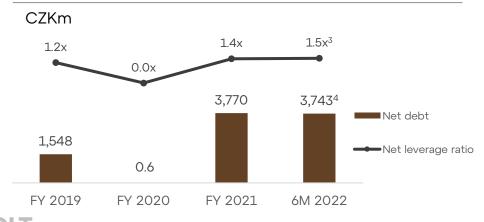


Notes: 1 – Guidance is based on the management expectations as of the date of presentation

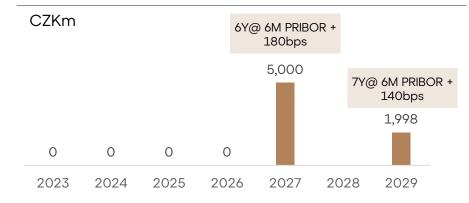
DEBT PROFILE



NET FINANCIAL DEBT¹ & NET LEVERAGE RATIO²



DEBT MATURITY PROFILE



COMMENTS

 Indebtedness well below bonds covenants, providing enough space for potential M&A moves

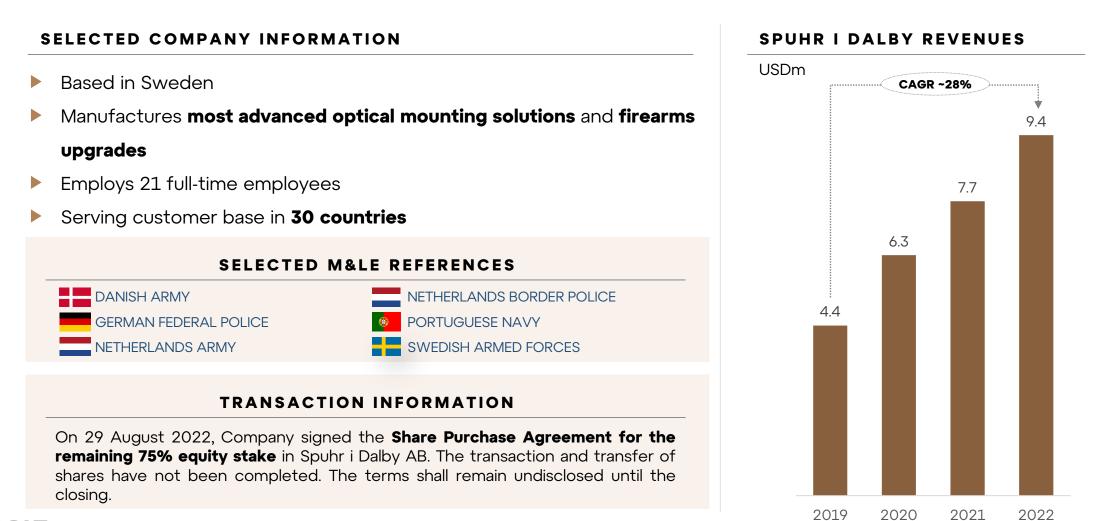
COLT CZGROUP

Notes: 1 – Net financial debt is defined as long-term and short-term bank loans and borrowings, bank overdrafts and finance lease payables (non-current and current), less cash and cash equivalents 2 – Net leverage ratio is defined as the ratio of net financial debt at the end of the period to EBITDA

3 – As for Net leverage ratio for 6M 2022, used LTM unadjusted EBITDA

4 - After the dividend payout of CZK ~843M

COLT CZ TO BECOME SOLE SHAREHOLDER OF SPUHR I DALBY AB



6M 2022 RELEVANT INFORMATION



DIVIDEND PAID

- As approved on General meeting, COLT CZ has on 29/06/2022 paid CZK
 25/share dividend to its shareholders
- YoY increase of approx.
 +230%

PART OF COLT EARNOUT PAID OUT

On 30/05/2022 Group has increased registered capital by ~1.1% of equity as a part of the earnout consideration related to the acquisition of Colt Holding LLC

EMPLOYEE STOCK OPTION PLAN¹

- According to the IFRS classification, Group has started recognizing impact of the Option plan in the interim financial statements
- Approved Option program is assuming issue of new shares with maximum current allocation of 10%
- In 6M 2022, ~1/3 of the maximum stock option allocation, was assigned to the employees within the ESOP

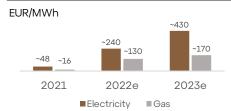


ENERGY COSTS²

- Based on the current CZUB energy hedges and latest market conditions in EU, Group expect total energy costs³ for:
 - 2022e CZK ~240M
 - 2023e CZK ~450M

(2021 CZK ~70M)

BASELINE PRICES OF PLANNED ENERGY COSTS²





lotes: 1 – Further ESOP details are described in the 2021 Annual reports and in the Notes to the 6M 2022 Condensed Interim Financial Statements

2 - Based on the management expectation and related only to the Česká zbrojovka a.s. production facility

3 – Stands for both electricity and gas planned consumption of Česká zbrojovka a.s.

THANK YOU FOR YOUR ATTENTION



APPENDIX



TOSAN

DNM 500

ADJUSTED EBITDA RECONCILIATION

Adjusted EBITDA	1,794,731	1,203,652
Depreciation of wasting assets	-	42,411
M&A costs ¹	33,455	177,103
ESOP related provisions for health insurance	2,293	-
ESOP related costs	33,780	-
EBITDA	1,725,203	984,138
Depreciation and amortization	421,584	271,933
Operating profit	1,303,619	712,205
In CZK '000	6M 2022	6M 2021



ADJUSTED NET PROFIT RECONCILIATION

In CZK '000	6M 2022	6M 2021
Earnings before tax	1,392,797	748,994
Tax expenses	(288,092)	(161,079)
Net income	1,104,705	587,915
Earn-out related costs ¹	28,856	43,943
ESOP related costs	33,780	-
ESOP related provisions for health insurance	2,293	-
M&A costs ²	33,455	177,103
Depreciation of wasting assets		42,411
One-off expenses related to the bond issue	_	31,412
Adjusted earnings before tax (Adj. EBT)	1,491,181	1,043,863
Effective tax rate on Adj. EBT (6M 2022 ~20.68%; 6M 2021 ~21.50%)	(308,376)	(224,431)
Adjusted Net Income	1,182,805	819,432



Notes: 1 – Mark to market revaluation of contingent consideration related to the Colt acquisition 2 – In 6M 2021 related to the acquisition of Colt Holding LLC; In 6M 2022 related to the unrealized acquisitions in the ammunition sector

CONSOLIDATED PROFIT AND LOSS STATEMENT

In '000 CZK	30 Jun 2022	30 Jun 2021
Revenues from the sale of own products, goods and services	7,049,170	4,728,737
Other operating income	36,851	26,376
Change in inventories developed internally	972,245	(38,555)
Own work capitalized	96,972	65,849
Raw materials and consumables used	(3,973,056)	(2,029,634)
Services	(971,228)	(886,013)
Personnel costs	(1,369,613)	(787,331)
Depreciation and amortization	(421,584)	(271,933)
Other operating expenses	(116,775)	(95,291)
Allowances	637	<u> </u>
Operating profit	1,303,619	712,205
Interest income	152,478	8,210
Interest expense	(240,933)	(62,075)
Other financial income	134,022	476,749
Other financial expenses	(47,971)	(393,886)
Gains or losses from derivative transactions	80,279	-
Share in the profit of associates after tax	11,303	7,791
Profit before tax	1,392,797	748,994
Income tax	(288,092)	(161,079)
Profit for the period	1,104,705	587,915
Items that may be subsequently reclassified to the statement of profit or loss		
Cash flow hedges - remeasurement of effective portion of hedging instruments	113,064	(3,430)
Foreign currency translation of foreign operations	(103,374)	(29,577)
Other comprehensive income	9,690	(33,007)
Comprehensive income for the period	1,114,395	554,908
Profit for the period attributable to:		
Owner of the parent company	1,104,705	584,766
Non-controlling interests	-	3,149
Comprehensive income for the period attributable to:		
Owner of the parent company	1,114,395	551,393
Non-controlling interests	-	3,515
Net earnings per share attributable to the owner of the parent company (CZK per share)		
Basic	33	17
Diluted	32	17

16

CONSOLIDATED BALANCE SHEET 1/2

In '000 CZK	30 Jun 2022	31 Dec 2021
ASSETS		
Non-current assets		
Intangible assets	3,507,336	3,505,464
Goodwill	2,390,127	2,390,127
Property, plant and equipment	2,910,429	2,810,115
Equity-accounted securities and investments	97,618	109,445
Financial derivatives	289,050	171,195
Trade and other receivables	38,919	58,999
Other receivables	4,991	11,163
Deferred tax asset	-	-
Total non-current assets	9,238,470	9,056,508
Current assets		
Inventories	3,966,687	2,861,673
Trade and other receivables	1,290,328	1,012,879
Provided loans	24,200	197,973
Financial derivatives	86,974	156,118
Other receivables	234,759	148,098
Tax assets	40,724	6,357
Cash and cash equivalents	3,408,710	3,573,467
Total current assets	9,052,382	7,956,565
Total assets	18,290,852	17,013,073



CONSOLIDATED BALANCE SHEET 2/2

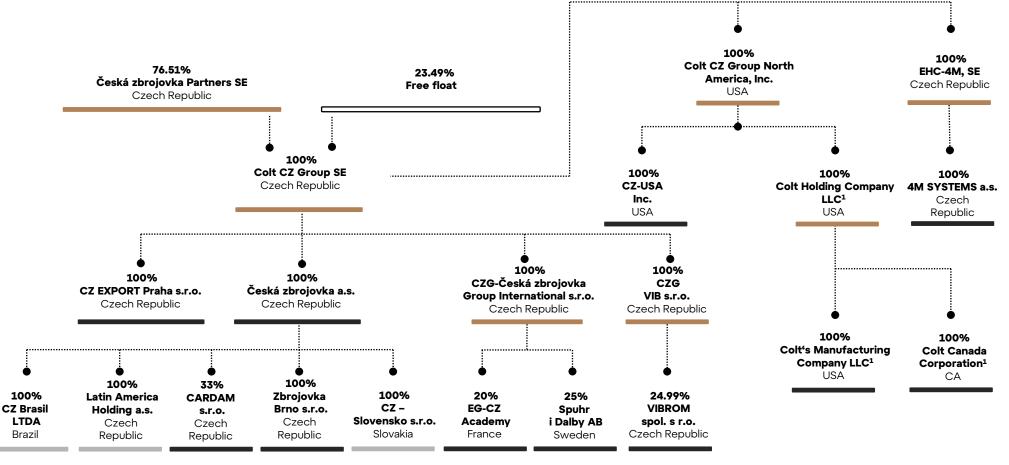
In '000 CZK	30 Jun 2022	31 Dec 2021
EQUITY AND LIABILITIES		
Capital and reserves		
Share capital	3,410	3,374
Own shares	(227,211)	-
Share premium	1,366,386	1,139,211
Capital funds	1,641,512	1,641,512
Cash flow hedge reserve	233,047	119,983
Foreign exchange translation reserve	(304,772)	(201,398)
Accumulated profits	2,834,215	2,539,146
Non-controlling interests	5,546,587	5,241,828
Total equity		
Ion-current liabilities		
Bonds, bank loans and borrowings	6,960,529	4,972,647
Financial derivatives	381,985	270,515
Lease liabilities	26,414	32,606
Other financial liabilities	213,094	372,531
Trade and other payables	5,788	5,422
Other payables	23,290	27,357
Provisions	68,713	63,695
Deferred tax liability	778,959	789,646
Employee benefit liabilities	378,869	357,707
otal non-current liabilities	8,837,641	6,892,126
Current liabilities		
Bonds, bank loans and borrowings	143,669	2,317,579
Financial derivatives	141,922	20,097
Lease liabilities	21,042	20,695
Other financial liabilities	423,007	185,568
Trade and other payables	1,719,817	1,116,373
Other payables	1,185,402	1,073,755
Provisions	59,100	50,780
Tax liabilities	191,870	76,156
Employee benefit liabilities	20,795	18,116
fotal current liabilities	3,906,624	4,879,119
fotal liabilities	12,744,265	11,771,245
otal equity and liabilities	18,290,852	17,013,073

CONSOLIDATED CASH FLOW STATEMENT

In '000 CZK	30 Jun 2022	30 Jun 2021
Cash flows from principal economic activity (operating activity)		
Profit from ordinary activity before tax	1,392,797	741,203
Depreciation/amortization of non-current assets	421,584	271,933
Change in allowances and provisions	(2,160)	63,573
Loss from the sale of non-current assets		4
Interest expense and interest income	88,455	53,865
Share in the profit of associates	11,303	7,791
Unrealized foreign exchange gain and losses	(362,175)	-
Contingent consideration - revaluation	28,856	43,943
Cash flow hedging - revaluation of the effective part of hedging instruments	113,064	(3,430)
Share-based payments	33,780	-
Adjustments for other non-current operations	6,562	(149,856)
Net operation cash flows before changes in working capital	1,732,066	1,029,026
Change in working capital		
Change in receivables and deferrals	(345,765)	(498,392)
Change in liabilities and accruals	925,684	1,097,039
Change in inventories	(1,101,192)	(213,246)
Cash flow from operating activities	1,210,793	1,414,427
Paid interest	(97,264)	(45,847)
Interest received	111,135	5,682
Income tax paid for ordinary activity	(174,260)	(180,668)
Net cash flow from operating activities	1,050,404	1,193,594
Cash flows from investing activities		
Acquisition of non-current assets	(252,379)	(239,722)
Income from the sale of non-current assets	(29,084)	332
Acquisition of subsidiaries – opening balance		(4,695,237)
Acquisition of subsidiaries – cash and cash equivalents		(416,378)
Acquisition of other investments	(16,675)	
Provided loans – repayments received	190,000	
Employee benefit liabilities	(7,477)	-
Net cash flow from investing activities	(115,615)	(5,351,005)
Cash flows from financing activities		
Proceeds from the bond issue	1,984,796	5,286,152
Dividends paid to owners	(843,416)	
Loan and interest repayment	(2,317,579)	
Net cash flow from financing activities	1,176,199	5,286,152
Net change in cash and cash equivalents	(241,410)	1,118,868
Opening balance of cash and cash equivalents	3,573,467	2,358,608
Effect of exchange rate on cash and cash equivalents	76,653	(9,874)
Closing balance of cash and cash equivalents	3,408,710	3,477,476

19

COLT CZ GROUP STRUCTURE



HOLDING COMPANIES

OPERATING COMPANIES

NO ASSET COMPANIES



Notes: Group structure as of 21/09/2022

1 - Simplified illustration of selected Group entities (related only to entities under the Colt Holding Company LLC)

COLT CZ GROUP LEADERSHIP: BOARD OF DIRECTORS



JAN DRAHOTA Chairman of the Board of Directors CEO of Colt CZ Group With the Group since 2014



JOSEF ADAM Vice-Chairman of the Board of Directors General Counsel Extensive legal and compliance expertise



JAN HOLEČEK

Member of the Board of Directors Chief Commercial Officer Extensive experience in marketing and sales



JAN ZAJÍC

Member of the Board of Directors CEO of Česká zbrojovka

More than 15 years of experience in managerial positions in industrial companies in the Czech Republic and abroad



DENNIS VEILLEUX Member of the Board of Directors CEO of Colt Holding Company More than 35 years of experience in armaments industry



DAVID AGUILAR

Independent and non-executive member

of the Board of Directors

35 years of experience with U.S. Customs and Border Protection and the United States Border Patrol



COLT CZ GROUP LEADERSHIP

Colt CZ Group Supervisory Board:



LUBOMÍR KOVAŘÍK

Chairman of the Supervisory Board Former President of the Group in 2018-2021 Former CEO of Česká zbrojovka in 2006-2017



JANA RŮŽIČKOVÁ Member of the Supervisory Board

More than 15 years in managerial and executive positions



VLADIMÍR DLOUHÝ

Member of the Supervisory Board

Former Minister of Industry and Trade of the Czech Republic More than 20 years of experience in the field of investment advice in Czech and foreign companies

North America Leadership:



GENERAL (Ret.) GEORGE CASEY

Member of the Board of Directors, CZ-US Holdings

Former US Army Chief of Staff from 2007 to 2011. Deep knowledge of the military and a demonstrated history of leadership in the armed forces, academia, the non-profit sector and industry



JOANNE MCCORMICK

CEO Colt Canada

Over 23 years of business experience managing people, projects, departments and businesses in manufacturing, technology and distribution



JEAN-LOUIS VANDERSTRAETEN

Member of the Board of Directors, CZ-US Holdings

Over 40 years of experience in defense contracting, business planning, operations management and corporate finance



THANK YOU

Colt CZ Group SE

Opletalova 1284/37 110 00 Prague 1, Czech Republic www.coltczgroup.com info@coltczgroup.com

